# Gateway Arch National Park Employee Viewpoint Task Force Assessment of Employee Parking September 18, 2018











#### **Table of Contents**

Executive Summary	3
Survey Results	
Question 1	
Question 2	
Question 3	
Question 4	
Question 5	
Question 6	13
Question 7	16
Question 8	17
Question 9	18
Question 10	19

#### **Purpose**

Collect feedback related to employee parking at Gateway Arch National Park with the goal of working toward and/or implementing solutions.

#### Methodology

- After identifying themes from the 2017 Employee Viewpoint Survey, the Employee Viewpoint Task Force selected employee parking as the first set of questions for employee feedback.
- 2. Ten (10) questions were created to assess the current parking experience and inform the Task Force of possible solutions/recommendations.
- 3. Data collection was completed via an online survey and the distribution of paper surveys.
- 4. A total of 212 responses were received out of 330 (64%) total employees from the Arch Café, Bi-State Development, Jefferson National Parks Association, National Park Service, and Photogenic.
- 5. The paper and online surveys were combined and analyzed in order to provide a summary report.

#### **Sampling Procedure**

#### Online Survey:

Responses were collected via an online survey on Survey Monkey. A personalized URL was distributed to employees via email.

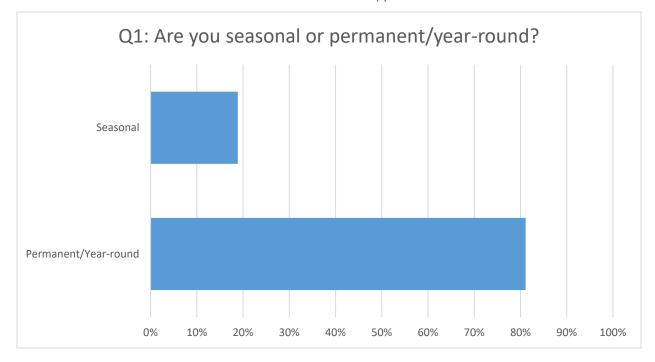
#### Paper Surveys:

A paper version of the survey was made available to those with limited computer access and returned via mail.

#### **Findings**

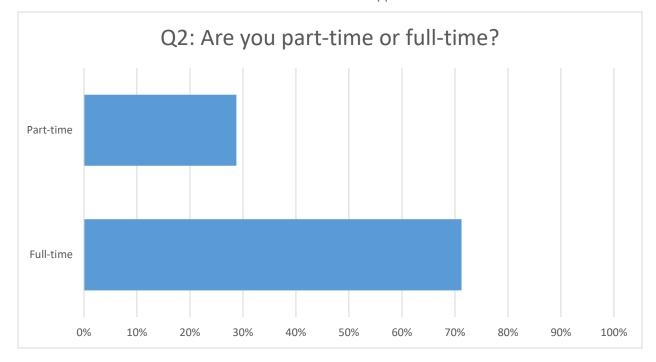
- 1. Based on the responses, 71% of respondents indicated full-time employment status (with NPS accounting for 47% of FT) while 29% of respondents indicated part-time status (with BSD accounting for 23% of PT).
- 2. Of the respondents, 74% indicated they drive a car to work. Based on the estimate of 330 total employees (across all partners), 245 employees drive to work (330 X 74%). Additionally, public transit is used by 16% of respondents.
- 3. With regard to parking location, 26% of respondents park on the Riverfront Levee, while 14% park in the Old Cathedral lot, 8% in Kiener West, and 7% in Stadium East.
- 4. Of the respondents, 31% indicated they pay daily to park, with 19% paying \$1-\$6 daily, and 21% pay monthly to park, with 12% paying \$49 or more monthly.
- 5. When asked how much they are willing to pay for parking, 28.3% of respondents indicated they would pay \$1-\$6 daily, while 10.5% indicated they would pay \$35-\$40 monthly.

Answered: 212



ANSWER CHOICES	RESPONSES	
Seasonal	18.87%	40
Permanent/Year-round	81.13%	172
TOTAL		212

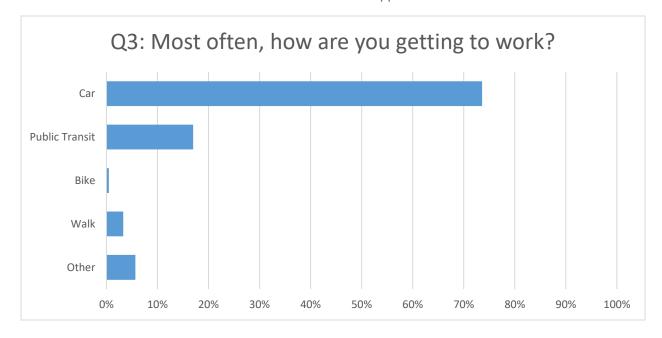
Answered: 212



ANSWER CHOICES	RESPONSES	
Part-time	28.78%	51
Full-time	71.22%	151
TOTAL		212

Row Labels	Full-time	Part-time
Arch Cafe	1.46%	0.00%
BSD	9.76%	22.93%
JNPA	11.22%	3.90%
NPS	47.32%	1.46%
Photogenic	1.46%	0.49%
<b>Grand Total</b>	71.22%	28.78%

Answered: 212

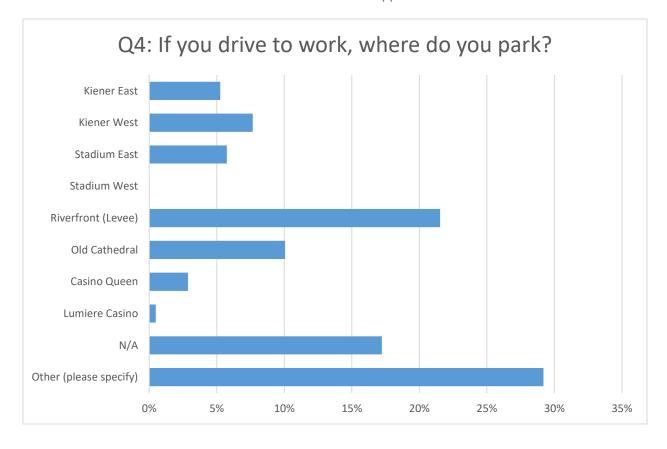


ANSWER CHOICES	RESPONSES	
Car	73.58%	156
Public Transit	16.98%	36
Bike	0.47%	1
Walk	3.30%	7
Other (please specify)	5.66%	12
TOTAL		212

Row Labels	Arch Cafe	BSD	JNPA	NPS	Photogenic	<b>Grand Total</b>
Car	1.0%	16.6%	13.7%	41.0%	2.0%	74.1%
<b>Public Transit</b>	0.5%	10.2%	1.5%	3.9%	0.0%	16.1%
Bike	0.0%	0.5%	0.0%	0.0%	0.0%	0.5%
Walk	0.0%	1.0%	0.0%	2.4%	0.0%	3.4%
Other	0.0%	4.4%	0.0%	1.5%	0.0%	5.9%
<b>Grand Total</b>	1.5%	32.7%	15.1%	48.8%	2.0%	100.0%

OTHER (PLEASE SPECIFY) – EXAMPLES
Summer-Metro WinterCar
Dropped off
Car to casino, metro to courthouse
Early work schedule/must use metro/and drive
Carpool

Answered: 209



ANSWER CHOICES	RESPONSES	
Kiener East	5.26%	11
Kiener West	7.66%	16
Stadium East	5.74%	12
Stadium West	0.00%	0
Riverfront (Levee)	21.53%	45
Old Cathedral	10.05%	21
Casino Queen	2.87%	6
Lumiere Casino	0.48%	1
N/A	17.22%	36
Other (please specify)	29.19%	61
TOTAL		209

#### OTHER (PLEASE SPECIFY) - EXAMPLES

Street Parking/Metered Parking

Riverfront (Levee) and Old Cathedral

Kiener East and Riverfront

Poplar Street

Mansion House

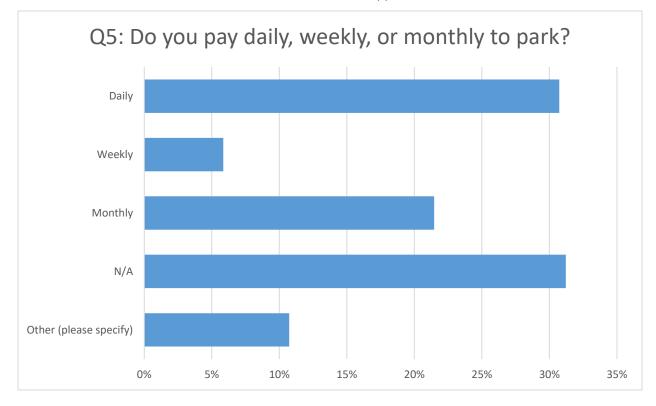
Wherever I can find a space

Grounds Maintenance, Ranger Station, Adjacent Streets

Row Labels	Arch Cafe	BSD	JNPA	NPS	Photogenic	<b>Grand Total</b>
Any open spot	0.0%	0.0%	0.0%	0.8%	0.0%	0.8%
Casino Queen	0.0%	1.2%	0.0%	2.5%	0.0%	3.7%
Cerre & Broadway Lot	0.0%	0.0%	0.4%	0.8%	0.0%	1.2%
Field House Lot	0.0%	0.0%	0.0%	0.4%	0.0%	0.4%
Gratiot Lot	0.0%	0.0%	0.0%	0.4%	0.0%	0.4%
Grounds Maintenance Bldg	0.0%	0.0%	0.4%	1.6%	0.0%	2.1%
Kiener East	0.0%	2.9%	0.0%	2.9%	0.0%	5.8%
Kiener West	0.0%	4.1%	0.0%	3.7%	0.0%	7.8%
Laclede's Landing	0.0%	0.0%	0.0%	1.6%	0.0%	1.6%
Levee	0.8%	9.1%	6.2%	7.8%	1.6%	25.5%
Lumiere	0.0%	0.4%	0.0%	1.2%	0.0%	1.6%
Mansion House	0.0%	0.0%	0.0%	2.1%	0.0%	2.1%
Memorial Drive	0.0%	0.0%	0.4%	0.0%	0.0%	0.4%
Old Cathedral	0.0%	1.2%	2.1%	10.7%	0.0%	14.0%
Poplar Street	0.0%	0.0%	0.0%	2.9%	0.0%	2.9%
Ranger Station	0.0%	0.0%	0.0%	0.8%	0.0%	0.8%
shop	0.0%	0.0%	0.0%	0.4%	0.0%	0.4%
Soulard	0.0%	0.0%	0.4%	0.0%	0.0%	0.4%
South of Grounds	0.0%	0.0%	0.0%	1.2%	0.0%	1.2%
Stadium East	0.0%	0.0%	4.9%	2.1%	0.0%	7.0%
Street Parking/Meters	0.0%	0.8%	0.0%	3.3%	0.0%	4.1%
N/A	0.4%	9.1%	2.1%	4.1%	0.0%	15.6%
<b>Grand Total</b>	1.2%	28.8%	16.9%	51.4%	1.6%	100.0%

Row Labels	Kiener East	Kiener West	Stadium East	Levee	Old Cathedral	Casino Queen	Lumiere	N/A	Other	Grand Total
Full-time	3.83%	6.22%	5.74%	10.53%	10.05%	1.44%	0.48%	6.22%	26.79%	71.29%
	0.00%	0.00%	0.00%	0.00%	0.48%	0.00%	0.00%	0.48%	0.00%	0.96%
Arch Cafe	0.00%	0.00%	0.00%	0.96%	0.00%	0.00%	0.00%	0.48%	0.00%	1.44%
BSD	1.44%	3.83%	0.00%	1.91%	0.48%	0.00%	0.00%	1.44%	0.48%	9.57%
JNPA	0.00%	0.00%	4.31%	1.91%	0.00%	0.00%	0.00%	0.48%	4.31%	11.00%
NPS	2.39%	2.39%	1.44%	4.31%	8.61%	1.44%	0.48%	3.35%	22.01%	46.41%
Photogenic	0.00%	0.00%	0.00%	1.44%	0.00%	0.00%	0.00%	0.00%	0.00%	1.44%
(blank)	0.00%	0.00%	0.00%	0.00%	0.48%	0.00%	0.00%	0.00%	0.00%	0.48%
Part-time	1.44%	1.44%	0.00%	11.00%	0.00%	1.44%	0.00%	11.00%	2.39%	28.71%
BSD	1.44%	0.96%	0.00%	8.13%	0.00%	1.44%	0.00%	9.09%	0.96%	22.01%
JNPA	0.00%	0.00%	0.00%	1.91%	0.00%	0.00%	0.00%	0.96%	0.96%	3.83%
NPS	0.00%	0.48%	0.00%	0.48%	0.00%	0.00%	0.00%	0.00%	0.48%	1.44%
Photogenic	0.00%	0.00%	0.00%	0.48%	0.00%	0.00%	0.00%	0.00%	0.00%	0.48%
(blank)	0.00%	0.00%	0.00%	0.00%	0.00%	0.00%	0.00%	0.96%	0.00%	0.96%
<b>Grand Total</b>	5.26%	7.66%	5.74%	21.53%	10.05%	2.87%	0.48%	17.22%	29.19%	100.00%

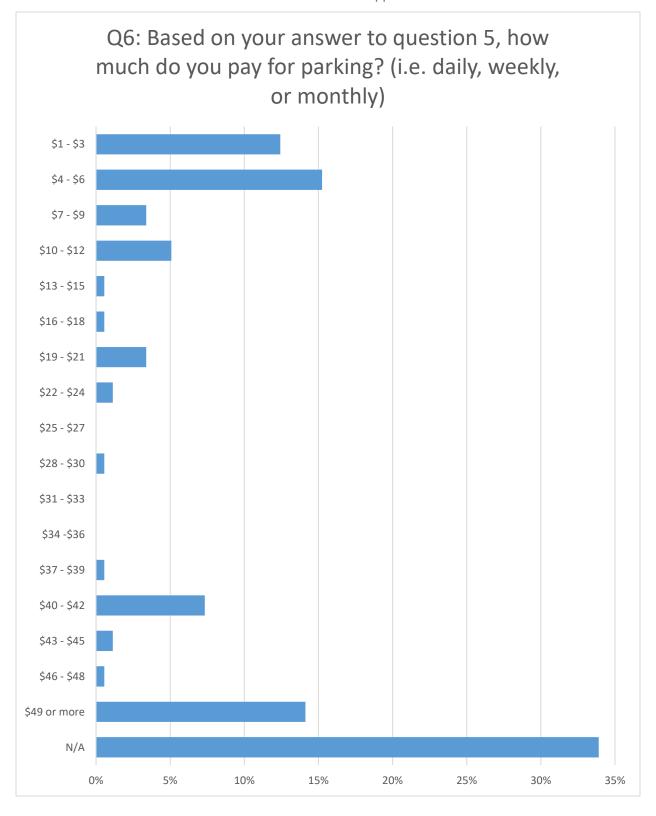
Answered: 205



ANSWER CHOICES	RESPONSES	
Daily	30.73%	63
Weekly	5.85%	12
Monthly	21.46%	44
N/A	31.22%	64
Other (please specify)	10.73%	22
TOTAL		205

OTHER (PLEASE SPECIFY) – EXAMPLES
Daily when the Cathedral doesn't allow parking.
Pay to park when I can't get on the Old Cathedral lot
Have to pay to park when Old Cathedral lot is unavailable.
Intermittently pay at riverfront
Only when at riverfront
As needed/necessary
Member @ Casino - free parking
Free parking

Answered: 202



ANSWER CHOICES	RESPONSES	
\$1 - \$3	12.38%	25
\$4 - \$6	13.86%	28
\$7 - \$9	3.47%	7
\$10 - \$12	7.43%	15
\$13 - \$15	0.50%	1
\$16 - \$18	0.50%	1
\$19 - \$21	2.97%	6
\$22 - \$24	0.99%	2
\$25 - \$27	0.00%	0
\$28 - \$30	0.50%	1
\$31 - \$33	0.00%	0
\$34 -\$36	0.00%	0
\$37 - \$39	0.50%	1
\$40 - \$42	6.44%	13
\$43 - \$45	1.49%	3
\$46 - \$48	0.99%	2
\$49 or more	14.36%	29
N/A	33.66%	68
TOTAL		202

Row Labels	Arch Cafe	BSD	JNPA	NPS	Photogenic	<b>Grand Total</b>
Daily	0.5%	7.8%	2.9%	17.6%	2.0%	30.7%
\$1 - \$3	0.5%	3.9%	1.5%	4.4%	0.0%	10.2%
\$4 - \$6	0.0%	1.5%	0.5%	5.4%	1.5%	8.8%
\$7 - \$9	0.0%	1.0%	0.0%	1.5%	0.0%	2.4%
\$10 - \$12	0.0%	0.5%	1.0%	0.5%	0.0%	2.0%
\$16 - \$18	0.0%	0.0%	0.0%	0.5%	0.0%	0.5%
\$19 - \$21	0.0%	1.0%	0.0%	1.0%	0.0%	2.0%
\$22 - \$24	0.0%	0.0%	0.0%	0.0%	0.5%	0.5%
\$37 - \$39	0.0%	0.0%	0.0%	0.5%	0.0%	0.5%
\$40 - \$42	0.0%	0.0%	0.0%	0.5%	0.0%	0.5%
\$43 - \$45	0.0%	0.0%	0.0%	0.5%	0.0%	0.5%
\$46 - \$48	0.0%	0.0%	0.0%	0.5%	0.0%	0.5%
\$49 or more	0.0%	0.0%	0.0%	1.5%	0.0%	1.5%
N/A	0.0%	0.0%	0.0%	1.0%	0.0%	1.0%
Weekly	0.5%	2.9%	1.5%	1.0%	0.0%	5.9%
\$1 - \$3	0.0%	0.0%	0.5%	0.0%	0.0%	0.5%
\$4 <b>-</b> \$6	0.0%	2.0%	0.0%	0.0%	0.0%	2.0%
\$7 - \$9	0.0%	0.5%	0.0%	0.0%	0.0%	0.5%
\$10 - \$12	0.5%	0.0%	1.0%	1.0%	0.0%	2.4%
\$19 - \$21	0.0%	0.5%	0.0%	0.0%	0.0%	0.5%
Monthly	0.0%	7.3%	5.9%	7.8%	0.0%	21.0%
\$4 - \$6	0.0%	0.0%	0.5%	0.0%	0.0%	0.5%
\$19 - \$21	0.0%	0.5%	0.0%	0.0%	0.0%	0.5%
\$22 - \$24	0.0%	0.5%	0.0%	0.0%	0.0%	0.5%
\$28 - \$30	0.0%	0.5%	0.0%	0.0%	0.0%	0.5%
\$40 - \$42	0.0%	5.4%	0.0%	0.5%	0.0%	5.9%
\$43 - \$45	0.0%	0.0%	0.0%	1.0%	0.0%	1.0%
\$46 - \$48	0.0%	0.0%	0.5%	0.0%	0.0%	0.5%
\$49 or more	0.0%	0.5%	4.9%	6.3%	0.0%	11.7%
N/A	0.5%	11.7%	2.4%	16.1%	0.0%	30.7%
\$1 - \$3	0.0%	0.0%	0.0%	0.5%	0.0%	0.5%
\$10 - \$12	0.0%	0.0%	0.0%	0.5%	0.0%	0.5%
N/A	0.5%	11.7%	2.4%	14.1%	0.0%	28.8%
(blank)	0.0%	0.0%	0.0%	1.0%	0.0%	1.0%
Other	0.0%	2.4%	2.4%	4.9%	0.0%	9.8%
\$1 - \$3	0.0%	0.5%	0.5%	0.0%	0.0%	1.0%
\$4 - \$6	0.0%	0.5%	0.0%	1.5%	0.0%	2.0%
\$7 - \$9	0.0%	0.5%	0.0%	0.0%	0.0%	0.5%
\$10 - \$12	0.0%	0.0%	1.0%	1.0%	0.0%	2.0%
\$13 - \$15	0.0%	0.0%	0.5%	0.0%	0.0%	0.5%
\$49 or more	0.0%	0.0%	0.5%	0.0%	0.0%	0.5%
N/A	0.0%	1.0%	0.0%	2.0%	0.0%	2.9%
(blank)	0.0%	0.0%	0.0%	0.5%	0.0%	0.5%
(blank)	0.0%	0.5%	0.0%	1.5%	0.0%	2.0%
\$10 - \$12	0.0%	0.0%	0.0%	0.5%	0.0%	0.5%
310 - 312 N/A	0.0%	0.0%	0.0%	0.5%	0.0%	0.5%
(blank)	0.0%	0.5%	0.0%	0.5%	0.0%	1.0%
<b>Grand Total</b>	1.5%	32.7%	15.1%	48.8%	2.0%	100.0%

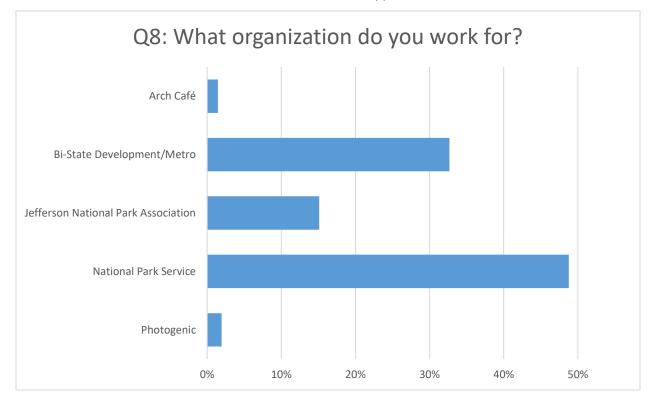
Answered: 151 Skipped: 61

# Q7: Based on your answer to question 5, what is the maximum you are willing to pay for parking? (i.e. daily, weekly, or monthly) RESPONSE SUMMARY

\$0	18.54%	28
\$1 - \$3 (daily)	15.89%	24
\$4 - \$6 (daily)	12.58%	19
\$35 - \$48 (monthly)	9.93%	15
\$19 - \$24 (monthly/weekly)	7.95%	12
\$10 - \$12 (daily/weekly)	6.62%	10
\$61 - \$75 (monthly)	5.96%	9
\$49 - \$60 (monthly)	5.30%	8
\$25 - \$34 (monthly)	4.64%	7
\$91 and up (monthly)	4.64%	7
\$76 - \$90 (monthly)	3.97%	6
\$7 - \$9 (daily)	1.99%	3
\$13 - \$18 (daily/weekly)	1.99%	3
TOTAL		151

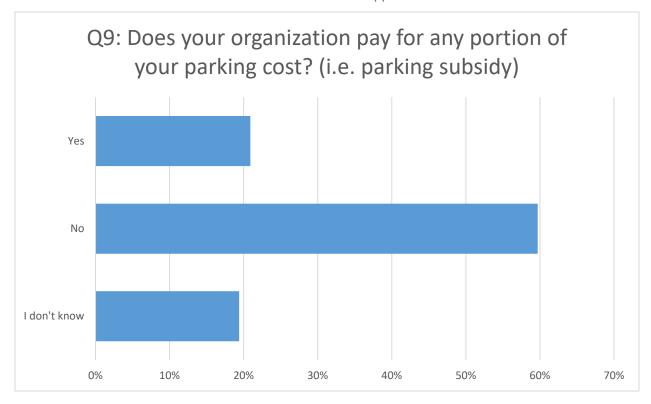
Row Labels	Arch Cafe	BSD	JNPA	NPS	Photogenic	<b>Grand Total</b>
Zero	0.0%	1.3%	3.9%	11.8%	0.7%	17.8%
\$1 - \$3	0.7%	5.9%	4.6%	5.3%	0.7%	17.1%
\$4 - \$6	0.7%	4.6%	1.3%	4.6%	0.0%	11.2%
\$7 - \$9	0.0%	0.0%	0.0%	2.0%	0.0%	2.0%
\$10 - \$12	0.0%	3.9%	1.3%	2.0%	0.0%	7.2%
\$13 - \$18	0.0%	0.7%	0.7%	0.7%	0.0%	2.0%
\$19 - \$24	0.0%	3.9%	0.7%	3.3%	0.0%	7.9%
\$25 - \$34	0.7%	2.6%	0.0%	0.7%	0.7%	4.6%
\$35 - \$48	0.0%	3.9%	0.0%	5.9%	0.7%	10.5%
\$49 - \$60	0.0%	1.3%	0.7%	3.3%	0.0%	5.3%
\$61 - \$75	0.0%	0.7%	3.9%	1.3%	0.0%	5.9%
\$76 - \$90	0.0%	0.7%	0.0%	1.3%	0.0%	2.0%
\$91 and up	0.0%	0.0%	0.7%	5.9%	0.0%	6.6%
<b>Grand Total</b>	2.0%	29.6%	17.8%	48.0%	2.6%	100.0%

Answered: 205



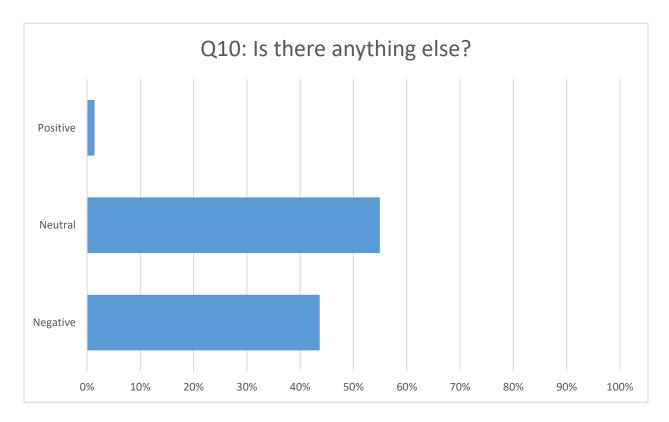
ANSWER CHOICES	RESPONSES	
Arch Cafe	1.46%	3
Bi-State Development/Metro	32.68%	67
Jefferson National Park Association	15.12%	31
National Park Service	48.78%	100
Photogenic	1.95%	4
TOTAL		205

Answered: 201



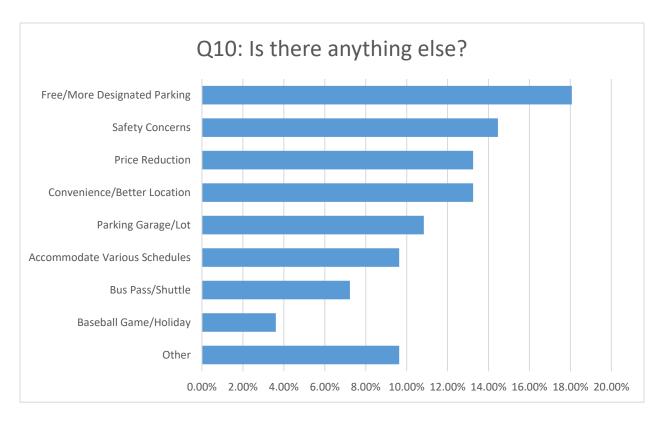
ANSWER CHOICES	RESPONSES	
Yes	20.90%	42
No	59.70%	120
I don't know	19.40%	39
TOTAL		201

Answered: 71



RESPONSE TYPE SUMMARY		
Positive	1.41%	1
Neutral	54.93%	39
Negative	43.66%	31
TOTAL		71

Answered: 71 Skipped: 141



THEMES		
Free/More Designated Parking	18.07%	15
Safety Concerns	14.46%	12
Price Reduction	13.25%	11
Convenience/Better Location	13.25%	11
Parking Garage/Lot	10.84%	9
Accommodate Various Schedules (Overnight, Part-time, etc.)	9.64%	8
Bus Pass/Shuttle	7.23%	6
Baseball Game/Holiday	3.61%	3
Other	9.64%	8
TOTAL		83